

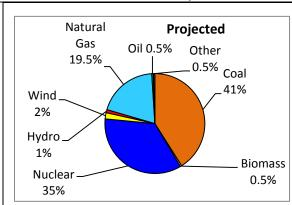
# **Environmental Disclosure Information – Quarterly Comparisons**

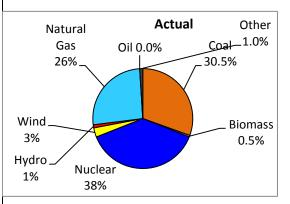
# **AP Gas & Electric**

# Projected Data for the 2016 Calendar Year vs Actual Data for the Period 01/01/16 to 12/31/16

AP Gas & Electric purchases all of its electric energy from the wholesale market. The generation resource mix shown below is based on PJM reporting of regional generation resources. It does not account for our purchase of Renewable Energy Certificates to cover 100% of your electricity usage

# Generation Resource Mix A comparison between the sources of generation used to produce this product and the historic regional average supply





# Environmental Characteristics-

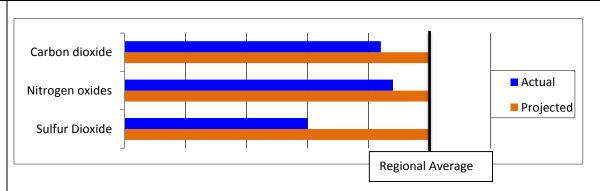
mix.

A description of the characteristics associated with each possible generation resource.

Biomass Power	Air Emissions and Solid Waste		
Coal Power	Air Emissions and Solid Waste		
Hydro Power	Wildlife Impacts		
Natural Gas Power	Air Emissions and Solid Waste		
Nuclear Power	Radioactive Waste		
Oil Power	Air Emissions and Solid Waste		
Other Sources	Unknown Impacts		
Solar Power	No Significant Impacts		
Unknown Purchased Resources	Unknown Impacts		
Wind Power	Wildlife Impacts		

### Air Emissions -

A comparison between the air emissions related to this product and the regional average air emissions.



## Radioactive Waste –

Radioactive waste associated with the product.

Туре:	Quantity:		
High-Level Radioactive Waste	unknown	Lbs./1,000 kWh	
Low-Level Radioactive Waste	unknown	Ft³/1,000 kWh	

With in-depth analysis, the environmental characteristics of any form of electric generation will reveal benefits as well as costs. For further information, contact AP Gas & Electric at <a href="https://www.apge.com">www.apge.com</a> or by phone at 1-888-797-4537.